Decorative frames ZS70FRXY

## **Technical Documentation**

## **FEATURES**

- Frames for Zennio ZS70 series of switches and sockets.
- Decorative frames with 1-gang (reference ZS70FRXY, where X = number of gangs, Y = colour).
- Available colours:
  - Anthracite (Y=A)
  - Silver (Y=S)
  - White (Y=W)
- Low profile: it protrudes 10 mm from the wall.
- Material: PC+ABS FR V0 halogen free.

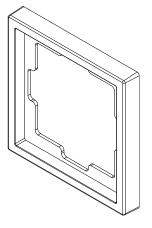


Figure 1. One-gang frame

## **DIMENSIONS (MM)**

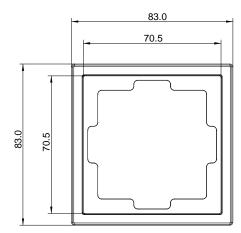
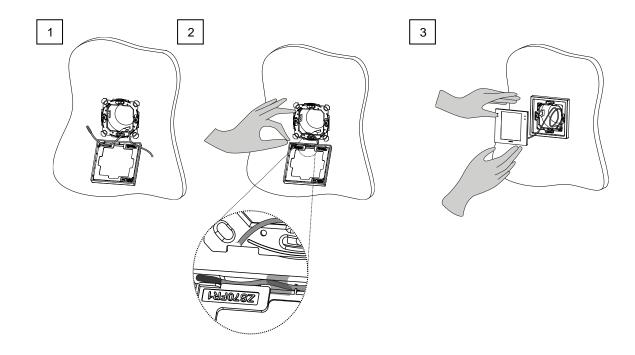
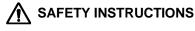


Figure 2. ZS70FR1Y

## **TEMPERATURE PROBE INSTALLATION INSTRUCTIONS**

- 1. Guide the temperature probe cable through an available hole in the metal plate form the inside to the outside.
- 2. Insert the temperature probe in the lower frame corner housing and fix it with tape.
- 3. Place the frame on the metal plate, insert the excess cable into the back box, connect the terminal block to the device and install it in the frame.





• Installation should only be performed by qualified professionals according to the laws and regulations applicable in each country.